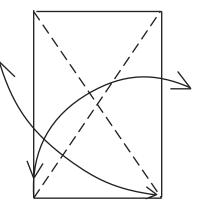
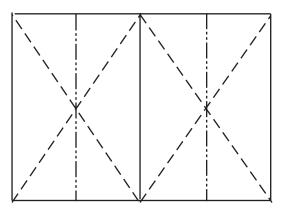


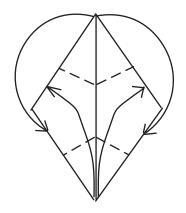
1. Fold paper in half lengthwise.



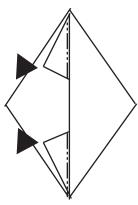
 Fold in half or at least from corner to corner both directions and then unfold.



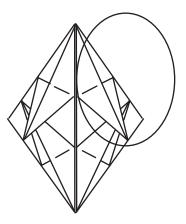
3. Fold 2 almost water bomb bases along the lines shown. The two bases will both leave a little bit of paper sticking out, in the next diagram you can see one set the other is hidden.



5. Pull the flaps out to the outsides of the model, so that they all lay flat.



4. Reverse fold both sets of flaps into the model.



6. At this point we will magnify the circled part of the diagram in the next step.

